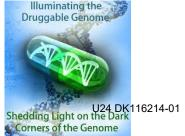


THIS SLIDE DECK CONTAINS:

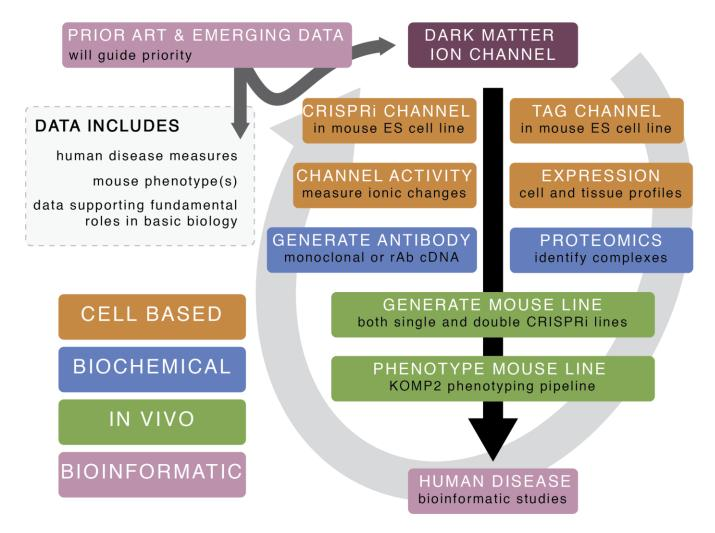
- CRITICAL PATH: this is a gross overview of the types of resources and data which will be collected in this program
- **DECISION TREE:** this decision tree describes the major types of decisions that will be made during the workflow
- **3** WORKFLOW AND DECISION TREE: this slide describes the workflow and highlights some expected decision points
- TIMELINE AND MILESTONES: this slide depicts the the major timeline and enumerates the number of reagents produced over time





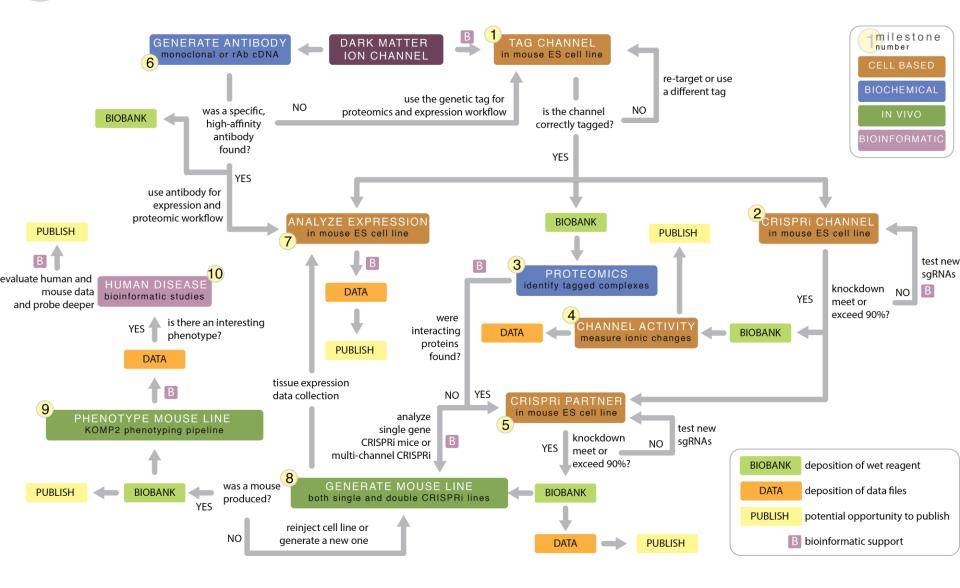


CRITICAL PATH FOR DARK MATTER ION CHANNELS





DECISION TREE FOR DARK MATTER ION CHANNELS





WORKFLOW AND DECISION TREE FOR DARK MATTER ION CHANNELS

